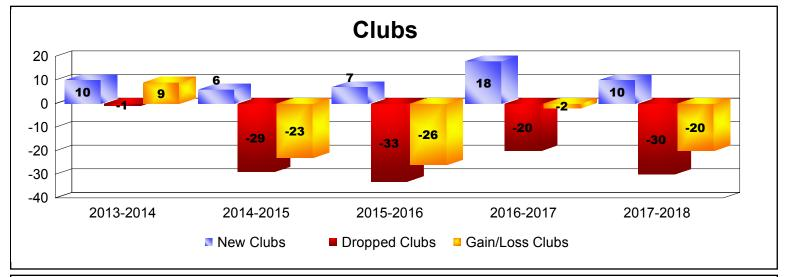
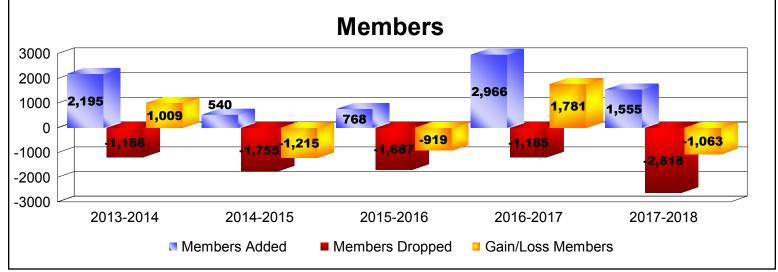
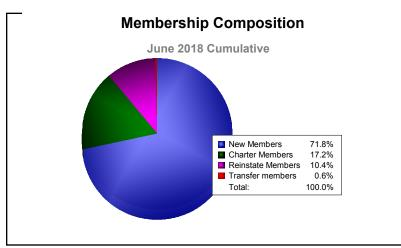
District 316 D

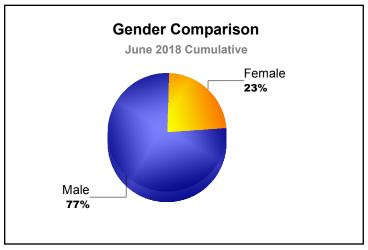
As of June 2018 Cumulative

Year	New Clubs	Dropped Clubs	Gain/ Loss Clubs	New Members	Charter Members	Reinstate Members	Transfer Members	Total Member Added	Total Members Dropped	Gain/ Loss Members
2013-2014	10	-1	9	1870	245	25	55	2195	-1186	1009
2014-2015	6	-29	-23	381	135	16	8	540	-1755	-1215
2015-2016	7	-33	-26	535	182	45	6	768	-1687	-919
2016-2017	18	-20	-2	2285	518	77	86	2966	-1185	1781
2017-2018	10	-30	-20	1116	267	162	10	1555	-2618	-1063
Average	10	-23	-12	1237	269	65	33	1605	-1686	-81









MBR0065 Page 1 of 1 8/27/2018 9:24:50AM